

LUCCA 40 ELLIPTICAL BLACK 2024 ULL4TE022

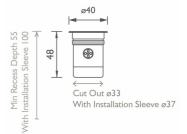
LUMINAIRE REF:

PROJECT REF:



The new Lucca 40 is an energy efficient LED midi uplight incorporating new ProVent technology which minimises condensation and improves robustness. Built for the circular economy, the LED engine is now fully serviceable. It is ideal for creating stunning uplighting effects to columns, arches, window reveals and along walls. It is IP67 rated so ideal for use both inside and out. Fittings come with 1m of cable as standard. Custom cable lengths are available upon request. If using inside, the warranty increases to 5 years.

BLACK ANODISED





ELLIPTICAL

ACCESSORIES



IP66 ENCLOSURE FOR DRIVER LARGE ACENIPLRG



LUCCA 40 TRIM BURIAL SLEEVE ACL4TRS2



UK +44 (0) 20 7371 9000 | Middle East & APAC +971 (0) 4 321 114 | Europe +33 (0)9 61 68 22 81

© John Cullen Lighting 2024. Technical data figures are for guidance only and are subject to ±5% tolerance We reserve the right to change the design and specification of our product range without prior notice. E&OE



WWW.JOHNCULLENLIGHTING.COM

BRITISH DESIGN UK CA

 \cap

JOHN CULLEN

700mA

Elliptical

181

114

54

525

2.1

700

3

4C

LUCCA 40 ELLIPTICAL BLACK 2024

350mA

Elliptical

101

62

62

290

350

40

SPECIFICATION

BEAM ANGLE (°)

LED SOURCE LUMENS (LM)

LUMINAIRE LUMENS (LM)

INTENSITY RATING (CD)

DRIVE CURRENT (mA)

LUMINAIRE EFFICACY (LM/W)

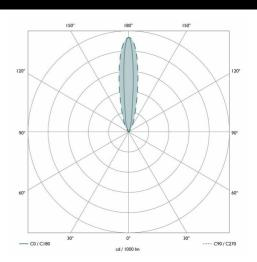
POWER CONSUMPTION (W)

FORWARD VOLTAGE (V DC)

MAX TEMPERATURE (°C)

LUMINAIRE REF:

PROJECT REF:



| COLOUR TEMPERATURE | 2700K |
|------------------------------|---------------------------------|
| CIE CRI AVAILABLE AS | 98 Ra |
| 5 TM-30 COLOUR FIDELITY (Rf) | 94.5 |
| S TM-30 COLOUR GAMUT (Rg) | 97.6 |
| BINNING | 2 SDCM (Equivalent) |
| LIFETIME L70/B10 (HOURS) | >50000 |
| AMBIENT TEMPERATURE (Ta) | N/A |
| | |
| OTHER DATA | |
| | 2 Core Silicone (180°C) |
| | 6mm OD - 2 off 24/0.2 (0.75mm2) |
| | 1000mm |

| 166 | 2.4 (LIA Assured Verification Score) |
|-----|--|
| NG | IP65 + IP67 |
| NG | IK08 |
| ICE | BS EN 60598-2-13: 2006+A1: 2012+A2: 2016 |
| | BS EN IEC 60598-1:2021 |
| | BS EN 62493:2015+A1:2022 |
| | BS EN IEC 62031:2020+A11:2021 |

500mA

Elliptical

137

85

57

395

1.5

500

40

ELECTRICAL

ТΜ

INGRESS RATIN

COMPLIAN

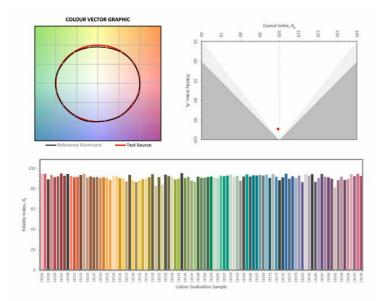
SOURCE TYPE PRODUCT CLASS DIMMING PROTOCOL

| L | |
|---|------------------------------------|
| E | LED |
| S | Class III (SELV low voltage) |
| L | DALI dimmable |
| | 1-10V dimmable |
| | Mains dimmable (phase cut dimming) |
| | Switched |

| | OTHER DATA | |
|----------------|------------|---------------------------------|
| Cable Type | | 2 Core Silicone (180°C) |
| Cable Size | | 6mm OD - 2 off 24/0.2 (0.75mm2) |
| Cable Length | | 1000mm |
| Connector Type | | N/A |
| Weight | | N/A |
| Fire rated | | N/A |

IES

IF







WWW.JOHNCULLENLIGHTING.COM UK +44 (0) 20 7371 9000 | Middle East & APAC +971 (0) 4 321 114 | Europe +33 (0)9 61 68 22 81

© John Cullen Lighting 2024. Technical data figures are for guidance only and are subject to ±5% tolerance We reserve the right to change the design and specification of our product range without prior notice. E&OE



UK CA

C

BRITISH