

## LUCCA 30 STEPLIGHT WIDE WHITE WITH COWL 2024 SLL3TWG012

LUMINAIRE REF:

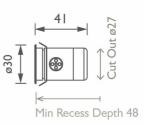
PROJECT REF:



The new Lucca 30 is an energy efficient LED miniature steplight with a glare cowl incorporating new ProVent technology which minimises condensation and improves robustness. Built for the circular economy, the LED engine is now fully serviceable. It is ideal for creating stunning skimming light across steps. It comes with narrow, medium or wide beams to suit your projects. This product can also be used as a downlight.

It is IP67 rated so ideal for use both inside and out. Fittings come with 1m of cable as standard. Custom cable lengths are available upon request. If using inside, the warranty increases to 5 years.

#### WHITE RAL 9910





WIDE

## ACCESSORIES





FOR DRIVER LARGE ACENIPLRG IP66 ENCLOSURE FOR DRIVER SMALL ACENIPSML



WWW.JOHNCULLENLIGHTING.COM UK +44 (0) 20 7371 9000 | Middle East & APAC +971 (0) 4 321 114 | Europe +33 (0)9 61 68 22 81

# JOHN CI II LEN

700mA

36°

181

111

53

282

2.1

700

3

## LUCCA 30 STEPLIGHT WIDE WHITE WITH **COWL 2024** SLL3TWG012

500mA

36°

137

84

56

212

1.5

500

350mA

36°

101

62

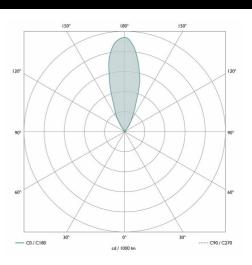
62

154

350

#### LUMINAIRE REF:

PROJECT REF:



2700K	COLOUR TEMPERATURE
98 Ra	CIE CRI AVAILABLE AS
93.8	IES TM-30 COLOUR FIDELITY (Rf)
98.1	IES TM-30 COLOUR GAMUT (Rg)
2 SDCM (Equivalent)	BINNING
>50000	LIFETIME L70/B10 (HOURS)
N/A	AMBIENT TEMPERATURE (Ta)
	OTHER DATA

CABLE LENGT

CONNECTOR TY

ERATURE (Ta)	N/A
OTHER DATA	
CABLE TYPE	2 Core Silicone (180°C)
CABLE SIZE	6mm OD - 2 off 24/0.2 (0.75mm2)
BLE LENGTH	1000mm
ECTOR TYPE	N/A
WEIGHT	N/A
FIRE RATED	N/A

TM66	2.4 (LIA Assured Verification Score)		
SS RATING	IP65 + IP67		
CT RATING	IK08		IES
MPLIANCE	BS EN 60598-2-13: 2006+A1: 2012+A2: 2016		IE
	BS EN IEC 60598-1:2021		
	BS EN 62493:2015+A1:2022		
	BS EN IEC 62031:2020+A11:2021		
LECTRICAL			
JRCE TYPE	LED		
JCT CLASS	Class III (SELV low voltage)		
ROTOCOL	1-10V dimmable		

INGRES IMPAC COI

SPECIFICATION

BEAM ANGLE (°)

LED SOURCE LUMENS (LM)

LUMINAIRE LUMENS (LM)

INTENSITY RATING (CD)

DRIVE CURRENT (mA)

LUMINAIRE EFFICACY (LM/W)

POWER CONSUMPTION (W)

FORWARD VOLTAGE (V DC)

MAX TEMPERATURE (°C

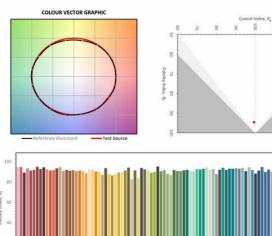
### EL

DALI dimmable

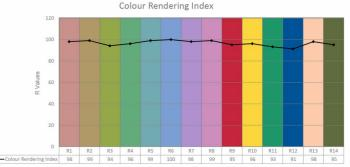
Switched

Mains dimmable (phase cut dimming)

SOU PRODU DIMMING PR







**TM66** 

CIRCULARITY

012-0062 LIA CIBSE

## 3 WARRANTY

WWW.JOHNCULLENLIGHTING.COM UK +44 (0) 20 7371 9000 | Middle East & APAC +971 (0) 4 321 114 | Europe +33 (0)9 61 68 22 81

CIS31 CIS32 CIS32 CIS34 CIS35 CIS35 CIS35 CIS35 CIS35 CIS35 CIS35 CIS35 CIS36 CIS36