

LUCCA 30 STEPLIGHT NARROW BRASS WITH COWL 2024 SLL3TNG042

LUMINAIRE REF:

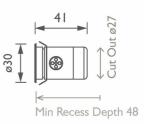
PROJECT REF:




The new Lucca 30 is an energy efficient LED miniature steplight with a glare cowl incorporating new ProVent technology which minimises condensation and improves robustness. Built for the circular economy, the LED engine is now fully serviceable. It is ideal for creating stunning skimming light across steps. It comes with narrow, medium or wide beams to suit your projects. This product can also be used as a downlight.

It is IP67 rated so ideal for use both inside and out. Fittings come with 1m of cable as standard. Custom cable lengths are available upon request. If using inside, the warranty increases to 5 years.

BRASS





NARROW

ACCESSORIES





FOR DRIVER LARGE ACENIPLRG IP66 ENCLOSUF FOR DRIVER SMALL ACENIPSML



WWW.JOHNCULLENLIGHTING.COM UK +44 (0) 20 7371 9000 | Middle East & APAC +971 (0) 4 321 114 | Europe +33 (0)9 61 68 22 81

OHN CHILLEN

700mA

11°

137

92

40

1401

2.3

LUCCA 30 STEPLIGHT NARROW BRASS WITH **COWL 2024** SLL3TNG042

350mA

11°

78

55

50

829

1.1

500mA

11°

105

73

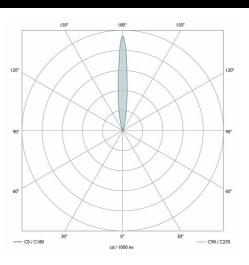
45

1104

1.6

LUMINAIRE REF:

PROJECT REF:



2700K	COLOUR TEMPERATURE
92 Ra	CIE CRI AVAILABLE AS
92.1	IES TM-30 COLOUR FIDELITY (Rf)
99.4	IES TM-30 COLOUR GAMUT (Rg)
2 SDCM	BINNING
>50000	LIFETIME L70/B10 (HOURS)
N/A	AMBIENT TEMPERATURE (Ta)

OTHER DATA

CABLE TYPE

CABLE SIZE

WEIGHT

FIRE RATED N/A

CABLE LENGTH

CONNECTOR TYPE

2 Core Silicone (180°C)

1000mm

N/A

N/A

6mm OD - 2 off 24/0.2 (0.75mm2

/E CURRENT (mA)	350		500	700	
VOLTAGE (V DC)	3		3	3	
EMPERATURE (°C)	4	0	40	35	
TM	66	2.4 (LIA Assured Ve	erification Score)		
INGRESS RATIN	١G	IP65 + IP67			
IMPACT RATIN	١G	IK08			
COMPLIAN	CE	BS EN 60598-2-13	: 2006+A1: 2012+A2:	2016	
		BS EN IEC 60598-	1:2021		
		BS EN 62493:2015	5+A1:2022		
		BS EN IEC 62031:2	2020+A11:2021		
ELECTRIC	AL				

-	1		`	.,,	`	1	

SOURCE TYPE PRODUCT CLASS DIMMING PROTOCOL

SPECIFICATION

BEAM ANGLE (°)

LED SOURCE LUMENS (LM)

LUMINAIRE LUMENS (LM)

INTENSITY RATING (CD)

LUMINAIRE EFFICACY (LM/W)


POWER CONSUMPTION (W)

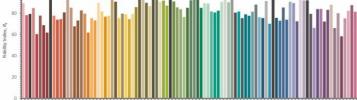
DRIV FORWARD MAX TE

LED
Class III (SELV low voltage)
1-10V dimmable
DALI dimmable
Mains dimmable (phase cut dimming)
Switched











 R1
 R2
 R3
 R4
 R5
 R6
 R7
 R8
 R9
 R10
 R11
 R12
 R13
 R14

 ndex
 92.2
 96.3
 99.5
 92.4
 91.9
 96.7
 91.5
 79.9
 55.5
 90.6
 93.5
 84.3
 93.3
 98.8



WWW.JOHNCULLENLIGHTING.COM UK +44 (0) 20 7371 9000 | Middle East & APAC +971 (0) 4 321 114 | Europe +33 (0)9 61 68 22 81