

WALLACE 9030 BRONZE

WA9030261



BRONZE PAINTED

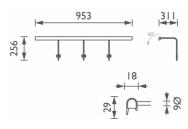
SLIM-LINE PAINTED BRONZE LED PICTURE LIGHT

The Wallace Picture Light uses cutting-edge technology to provide an even distribution of light to precisely focus on your whole canvas. With an exceptionally high CRI of 97 (R9 value of 90), you can be sure that the true colours of your art will be seen at night. This low glare, easy to install picture light can be mounted both on the wall or the frame. The unique discreet shape shields the light from all angles to minimise glare

LUMINAIRE REF:

PROJECT REF:

The Wallace Picture Light comes with six different head sizes and four arm lengths to fit your art more precisely. Use the chart or ask sales to help select the best size to light your picture. Independently tested by the LIA.





EXTRA WIDE



WWW.JOHNCULLENLIGHTING.COM UK +44 (0) 20 7371 9000 | Middle East & APAC +971 (0) 4 321 114 | Europe +33 (0)9 61 68 22 81

© John Cullen Lighting 2024. Technical data figures are for guidance only and are subject to ±5% tolerance We reserve the right to change the design and specification of our product range without prior notice. E&OE



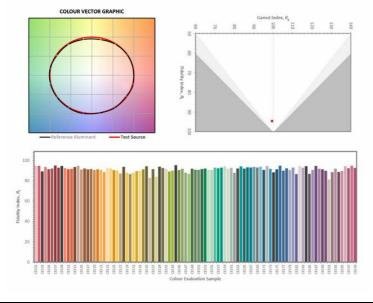
JOHN CULLEN

WALLACE 9030 BRONZE

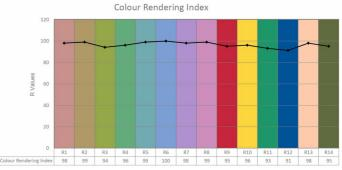
WA9030261

PROJECT REF:

SPECIFICATION	EXTRA WIDE		
	Wide		
	1030 lm		
	N/A		
	12W		
	80 lm/W		
	350mA		
	33V DC		
TORWARD VOLTAGE (V DC)			
INGRESS RATING	IP20	COLOUR TEMPERAT	JRE 2700K
IMPACT RATING	IK03	CIE CRI AVAILABL	E AS >95 Ra
COMPLIANCE	IEC/EN 60598-1:2015	IES TM-30 COLOUR FIDELITY	(Rf) 97
		IES TM-30 COLOUR GAMUT	(Rg) >90
		BINN	ING 2 SDCM (Equivalent)
		LIFETIME L70/B10 (HO	JRS) >50000
		AMBIENT TEMPERATURE	(Ta) -20 +35 °C
ELECTRICAL		OTHER D	ATA
SOURCE TYPE	LED	Cable Type	2 Core PTFE (200 °C)
	Class III (SELV low voltage)	Cable Size	2 off 7/0.2 (0.22mm2)
PRODUCT CLASS	Slass III (SEET ISIN TONABE)		
DIMMING PROTOCOL	_	Cable Length	300mm
	_	Cable Length Connector Type	300mm N/A
	1-10V dimmable		









WWW.JOHNCULLENLIGHTING.COM UK +44 (0) 20 7371 9000 | Middle East & APAC +971 (0) 4 321 114 | Europe +33 (0)9 61 68 22 81

© John Cullen Lighting 2024. Technical data figures are for guidance only and are subject to ±5% tolerance We reserve the right to change the design and specification of our product range without prior notice. E&OE

