

WALLACE 3015 BRONZE

WA3015261



BRONZE PAINTED

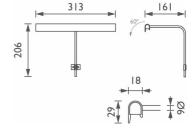
SLIM-LINE PAINTED BRONZE LED PICTURE LIGHT

The Wallace Picture Light uses cutting-edge technology to provide an even distribution of light to precisely focus on your whole canvas. With an exceptionally high CRI of 97 (R9 value of 90), you can be sure that the true colours of your art will be seen at night. This low glare, easy to install picture light can be mounted both on the wall or the frame. The unique discreet shape shields the light from all angles to minimise glare

LUMINAIRE REF:

PROJECT REF:

The Wallace Picture Light comes with six different head sizes and four arm lengths to fit your art more precisely. Use the chart or ask sales to help select the best size to light your picture. Independently tested by the LIA.





EXTRA WIDE



WWW.JOHNCULLENLIGHTING.COM UK +44 (0) 20 7371 9000 | Middle East & APAC +971 (0) 4 321 114 | Europe +33 (0)9 61 68 22 81

© John Cullen Lighting 2024. Technical data figures are for guidance only and are subject to ±5% tolerance We reserve the right to change the design and specification of our product range without prior notice. E&OE



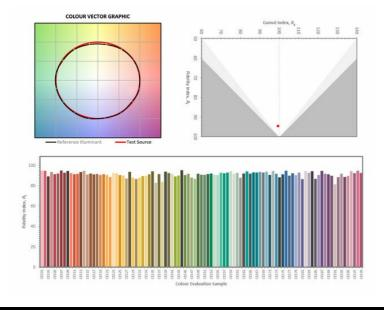
JOHN CULLEN

WALLACE 3015 BRONZE WA3015261

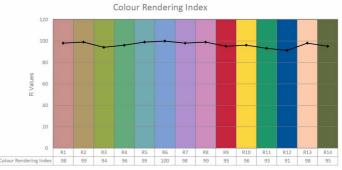
LUMINAIRE REF:

PROJECT REF:

SPECIFICATION	EXTRA WIDE				
BEAM ANGLE (°)	Wide				
LED SOURCE LUMENS (LM)	344 lm				
LUMINAIRE LUMENS (LM)	309 lm				
INTENSITY RATING (CD)	N/A				
POWER CONSUMPTION (W)	4W				
LUMINAIRE EFFICACY (LM/W)	80 lm/W				
DRIVE CURRENT (mA)	350mA				
FORWARD VOLTAGE (V DC)	11V DC				
INGRESS RATING			COLOUR TEMPERATURE		
IMPACT RATING		CIE CRI AVAILABLE AS			
COMPLIANCE	IEC/EN 60598-1:2015		IES TM-30 COLOUR FIDELITY (Rf)		
		IES TM-30 COLOUR GAMUT (Rg) BINNING LIFETIME L70/B10 (HOURS) AMBIENT TEMPERATURE (Ta)			
				2 SDCM (Equivalent)	
				>50000	
				-20 +35 °C	
ELECTRICAL			OTHER DATA		
		0.11 T	OTHER DATA	0.0 0755 (000.00)	
SOURCE TYPE		Cable Type		2 Core PTFE (200 °C)	
	Class III (SELV low voltage)	Cable Size		2 off 7/0.2 (0.22mm2)	
DIMMING PROTOCOL		Cable Length		300mm	
	DALI dimmable	Connector Type		N/A	
	Mains dimmable (phase cut dimming)	Weight		N/A	
		Fire rated		N/A	









WWW.JOHNCULLENLIGHTING.COM UK +44 (0) 20 7371 9000 | Middle East & APAC +971 (0) 4 321 114 | Europe +33 (0)9 61 68 22 81

© John Cullen Lighting 2024. Technical data figures are for guidance only and are subject to ±5% tolerance We reserve the right to change the design and specification of our product range without prior notice. E&OE

