

WALLACE 1515 RAL COLOUR MATCH WA1515XX1

LUMINAIRE REF:

PROJECT REF:

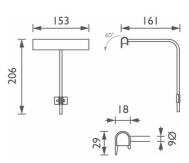


SLIM-LINE RAL COLOUR MATCH LED PICTURE LIGHT

The Wallace Picture Light uses cutting-edge technology to provide an even distribution of light to precisely focus on your whole canvas. With an exceptionally high CRI of 97 (R9 value of 90), you can be sure that the true colours of your art will be seen at night. This low glare, easy to install picture light can be mounted both on the wall or the frame. The unique discreet shape shields the light from all angles to minimise glare

The Wallace Picture Light comes with six different head sizes and four arm lengths to fit your art more precisely. Use the chart or ask sales to help select the best size to light your picture. Independently tested by the LIA.

RAL MATCH





EXTRA WIDE



UK +44 (0) 20 7371 9000 | Middle East & APAC +971 (0) 4 321 114 | Europe +33 (0)9 61 68 22 81

© John Cullen Lighting 2024. Technical data figures are for guidance only and are subject to ±5% tolerance We reserve the right to change the design and specification of our product range without prior notice. E&OE



WWW.JOHNCULLENLIGHTING.COM

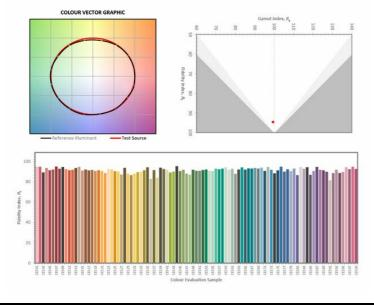


WALLACE 1515 RAL COLOUR MATCH WA1515XX1

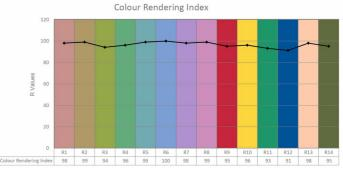
LUMINAIRE REF:

PROJECT REF:

SPECIFICATION	EXTRA WIDE		
BEAM ANGLE (°)	Wide		
LED SOURCE LUMENS (LM)	172 lm		
LUMINAIRE LUMENS (LM)	155 lm		
INTENSITY RATING (CD)	N/A		
POWER CONSUMPTION (W)	2W		
LUMINAIRE EFFICACY (LM/W)	80 lm/W		
DRIVE CURRENT (mA)	350mA		
FORWARD VOLTAGE (V DC)	5.5V DC		
INGRESS RATING		COLOUR TEMPER	
IMPACT RATING			BLE AS >95 Ra
COMPLIANCE	IEC/EN 60598-1:2015	IES TM-30 COLOUR FIDEL	
		IES TM-30 COLOUR GAM	
			NNING 2 SDCM (Equivalent)
		LIFETIME L70/B10 (H	
		AMBIENT TEMPERATU	RE (Ta) -20 +35 °C
ELECTRICAL		OTHER	DATA
SOURCE TYPE		Cable Type	2 Core PTFE (200 °C)
	Class III (SELV low voltage)	Cable Size	2 off 7/0.2 (0.22mm2)
DIMMING PROTOCOL	_	Cable Length	300mm
	DALI dimmable	Connector Type	N/A
	Mains dimmable (phase cut dimming)	Weight	N/A
		Fire rated	N/A









WWW.JOHNCULLENLIGHTING.COM UK +44 (0) 20 7371 9000 | Middle East & APAC +971 (0) 4 321 114 | Europe +33 (0)9 61 68 22 81

 \odot John Cullen Lighting 2024. Technical data figures are for guidance only and are subject to ±5% tolerance We reserve the right to change the design and specification of our product range without prior notice. E&OE

