

KEW 40 SURFACE

GLK4WN062

LUMINAIRE REF:

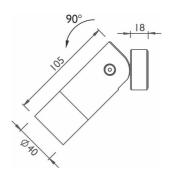
PROJECT REF:



BRONZE

DIRECTIONAL BRONZE NARROW WALL MOUNTED SPOTLIGHT

The Kew 40 Surface is a surface mounted IP66 spotlight, ideal for pinpointing landscape ornaments from above or wall grazing for use both inside and out. Our unique, patented wall mounting system allows for quick, tool-free installation on site. The luminaire mounts onto the wall bracket and is self-locking at 15° intervals, preventing the need for further fixing. A discreet, optional tamper proofing feature is available if required for commercial projects. Independently tested by the LIA.





NARROW

ACCESSORIES



IP66 ENCLOSURE FOR DRIVER LARGE **ACENIPLRG**



IP66 ENCLOSURE FOR DRIVER SMALL **ACENIPSML**



KFW/HAMPTON 40 CONDUIT BOX ACHK4CB1



KFW 40 CAP SNOOT BRONZE ACK4CS061



KFW 40 FULL **SNOOT BRONZE** ACK4FS061



KFW 40 HALF SNOOT BRONZE ACK4HS061



KFW 40 SHORT **SNOOT BRONZE** ACK4SS061



WWW.JOHNCULLENLIGHTING.COM

UK +44 (0) 20 7371 9000 | Middle East & APAC +971 (0) 4 321 114 | Europe +33 (0)9 61 68 22 81







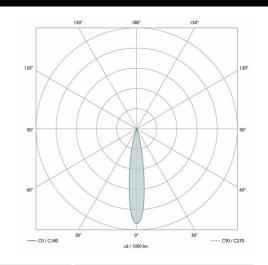
KEW 40 SURFACE

GLK4WN062

LUMINAIRE REF:

PROJECT REF:

| SPECIFICATION | NARROW |
|---------------------------|-----------|
| BEAM ANGLE (°) | 18° |
| LED SOURCE LUMENS (LM) | 840 lm |
| LUMINAIRE LUMENS (LM) | 572 lm |
| INTENSITY RATING (CD) | 4451 |
| POWER CONSUMPTION (W) | 8W |
| LUMINAIRE EFFICACY (LM/W) | 71.5 lm/W |
| DRIVE CURRENT (mA) | 700mA |
| FORWARD VOLTAGE (V DC) | 12V |
| | |
| | |
| | |

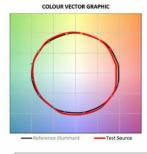


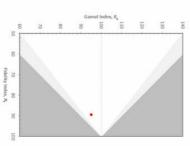
| INGRESS RATING | IP66 |
|----------------|------|
| IMPACT RATING | N/A |
| COMPLIANCE | |


| COLOUR TEMPERATURE | 2700K |
|--------------------------------|------------|
| CIE CRI AVAILABLE AS | >94 Ra |
| IES TM-30 COLOUR FIDELITY (Rf) | >90 |
| IES TM-30 COLOUR GAMUT (Rg) | N/A |
| BINNING | 2 SDCM |
| LIFETIME L70/B10 (HOURS) | >50000 |
| AMBIENT TEMPERATURE (Ta) | -20 +40 °C |
| | |

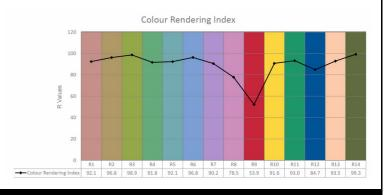
| ELECTRICAL | |
|------------------|------------------------------------|
| SOURCE TYPE | LED |
| PRODUCT CLASS | Class III (SELV low voltage) |
| DIMMING PROTOCOL | DALI dimmable |
| | 1-10V dimmable |
| | Mains dimmable (phase cut dimming) |
| | Switched |

| OTHER DATA | |
|----------------|-----------------------------------|
| CABLE TYPE | 2 Core Silicone (180 °C) |
| CABLE SIZE | 6.4mm OD - 2 off 24/0.2 (0.75mm2) |
| CABLE LENGTH | 350mm |
| CONNECTOR TYPE | N/A |
| WEIGHT | 275g |
| FIRE RATED | N/A |









WARRANTY

WWW.JOHNCULLENLIGHTING.COM

UK +44 (0) 20 7371 9000 | Middle East & APAC +971 (0) 4 321 114 | Europe +33 (0)9 61 68 22 81

