

GUIDA

LOW PROFILE INDICATOR LIGHT - SINGLE/DOUBLE FACET

LUMINAIRE REF:

PROJECT REF:



The Guida is an exterior in-ground LED indicator light producing a low glare light across the ground. It is ideal for multiple uses including exterior landscaping and marine applications by lighting the edge of pathways, steps or decking.

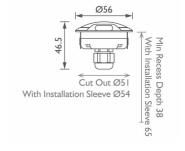
This indicator light is available in a single or double facet depending in which direction you want the light to be angled.







STAINLESS STEEL





FLOOR WASH



DOUBLE FLOORWASH

ACCESSORIES



IP66 ENCLOSURE FOR DRIVER LARGE



IP66 ENCLOSURE FOR DRIVER SMALL ACENIPSML



IP68 IN-LINE CONNECTION ACILIP68C



INSTALLATION SLEEVE ACISGUID1



IP68 Y-JUNCTION CONNECTION ACYJBIP68



WWW.JOHNCULLENLIGHTING.COM

UK +44 (0) 20 7371 9000 | Middle East & APAC +971 (0) 4 321 114 | Europe +33 (0)9 61 68 22 81









PAGE 2 OF 2 17/04/2024 V1.174



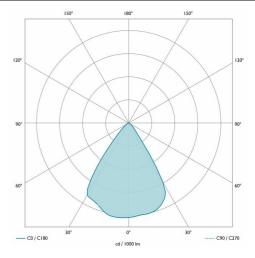
GUIDA

LOW PROFILE INDICATOR LIGHT - SINGLE/DOUBLE FACET

LUMINAIRE REF:

PROJECT REF:

BEAM ANGLE (°) 68° x 21° 71° x 47.5° LED SOURCE LUMENS (LM) 90 lm 90 lm LUMINAIRE LUMENS (LM) 10 lm 20 lm INTENSITY RATING (CD) 16 32 POWER CONSUMPTION (W) 1W 1W LUMINAIRE EFFICACY (LM/W) 10 lm/W 20 lm/W DRIVE CURRENT (mA) 350mA 350mA	SPECIFICATION
LUMINAIRE LUMENS (LM) 10 lm 20 lm INTENSITY RATING (CD) 16 32 POWER CONSUMPTION (W) 1W 1W LUMINAIRE EFFICACY (LM/W) 10 lm/W 20 lm/W	BEAM ANGLE (°)
INTENSITY RATING (CD) 16 32 POWER CONSUMPTION (W) 1W 1W LUMINAIRE EFFICACY (LM/W) 10 lm/W 20 lm/W	LED SOURCE LUMENS (LM)
POWER CONSUMPTION (W) 1W 1W LUMINAIRE EFFICACY (LM/W) 10 lm/W 20 lm/W	LUMINAIRE LUMENS (LM)
LUMINAIRE EFFICACY (LM/W) 10 lm/W 20 lm/W	INTENSITY RATING (CD)
	POWER CONSUMPTION (W)
DRIVE CURRENT (mA) 350mA 350mA	LUMINAIRE EFFICACY (LM/W)
DITAL COUNTRY (IIIA) 330IIA 330IIA	DRIVE CURRENT (mA)
FORWARD VOLTAGE (V DC) 2.7 2.7	FORWARD VOLTAGE (V DC)

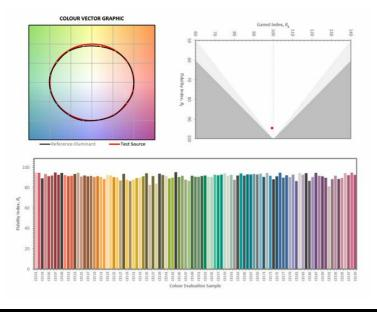


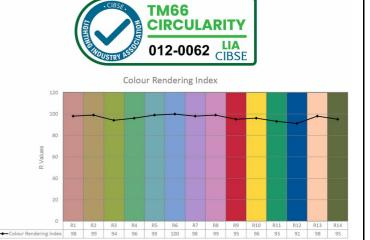
INGRESS RATING	IP67
IMPACT RATING	IK20
COMPLIANCE	IEC/EN 60598-1:2015
	IEC/EN 60598-2-2:2012
	IEC/EN 60598-2-13:2006

COLOUR TEMPERATURE	2700K
CIE CRI AVAILABLE AS	98 Ra
IES TM-30 COLOUR FIDELITY (Rf)	94.9
IES TM-30 COLOUR GAMUT (Rg)	98.7
BINNING	2 SDCM (Equivalent)
LIFETIME L70/B10 (HOURS)	>50000
AMBIENT TEMPERATURE (Ta)	-20 +40 °C

ELECTRICAL	
ELECTRICAL	
SOURCE TYPE	LED
PRODUCT CLASS	Class III (SELV low voltage)
DIMMING PROTOCOL	1-10V dimmable
	DALI dimmable
	Switched

	OTHER DATA	
Cable Type		2 Core Silicone (180 °C)
Cable Size		6.4mm OD - 2 off 24/0.2 (0.75mm2)
Cable Length		5000mm
Connector Type		N/A
Weight		2200g
Fire rated		N/A







WWW.JOHNCULLENLIGHTING.COM

 $\mathsf{UK} + 44 \ (0) \ 20 \ 7371 \ 9000 \ | \ \mathsf{Middle} \ \mathsf{East} \ \& \ \mathsf{APAC} + 971 \ (0) \ 4 \ 321 \ 114 \ | \ \mathsf{Europe} \ + 33 \ (0) 9 \ 61 \ 68 \ 22 \ 81 \ | \ \mathsf{APAC} + 971 \ (0) \ \mathsf{A} \ \mathsf{APAC} + 971 \ \mathsf{APAC} + 971$







